

# VM36H1D18T Cartesian™ - Specification Sheet

#### **Features**

- Modular Vanity Build arrays both stacked and ganged
- Mates to both H1D18 (7.5" high) & H2D18 (15" high) Series
- Handleless ergonomic continuous drawer
- Tip-out front storage version allows for standard undermount sink

#### Construction

- All aluminum and glass construction designed for disassembly and recycle, aluminum structural frame and drawer sides, glass drawer fronts, and safety backed glass drawer bottom
- Constructed for wall hanging loads with stone tops
- Glass fronts and optional side kits are replaceable
- Includes installation hardware using secure structural bolts
- Glass side kits sold separately

#### **Codes/Standards Applicable**

- Night Light Option is ETL certified to:
  - UL 2108
  - CSA Standard C22.2 No. 12

### **Dimensions**

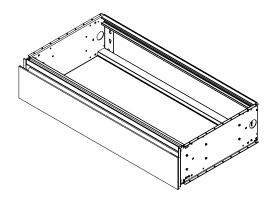
Height: 7-1/2" (191 mm)

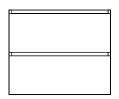
Width: 36-1/8" (918 mm) - with side kits installed

Depth: 18-3/4" (476 mm)

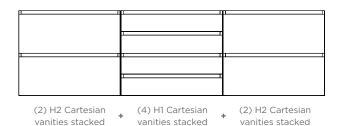
# Options

- Choice of front Tip out, split plumbing drawer, or full width drawer
- Integrated LED night light (L) Light bar built into top frame provides drawer illumination
- Glass finish options: Mirror, patterned glass, and back painted glass - gloss or matte
- Other widths available 12" (308 mm) / 24" (613 mm) / 30" (765 mm)
- 15" (381 mm) drawer height available H2
- Larger depth available 21-3/4" (552 mm) D21





Two H2 - 15" (381 mm) Cartesian vanities stacked Total height 30" (762 mm)



Model Number Key							
Vanity	Cartesian	Width	Height	Depth	Drawer Style	Glass Finish	Light
V	M	36"	H1 = 7-1/2"	D18 = 18-3/4"	T = Tip Out	10 = Mirror 11 = Tinted Gray Mirror 12 = Satin Bronze 19 = Satin White 20 = Black 21 = White 22 = Beach	N = Base L = Night Light
						23 = Ocean 24 = Smoke Screen 25 = Silver Screen 26 = Matte White 27 = Matte Gray 28 = Matte Black	

#### **Electrical System**

• Night light option - 12VDC plug-in transformer Locate wall outlet as per installation instructions 209-1231

#### **Optional Accessories**

• Robern Engineered Stone Tops and porcelain sink available

# -34-1/2" (876 mm)-14-3/8" (365 mm)

Top view for plumbing and sink clearance

## **Modularity Accessories**

Available in 4 heights (based on final configuration)

- Side kits (Single):
  - 7-1/2" (VM1SKH1D18##)
  - 22-1/2" (VM1SKH3D18##)
- Side kits (Pair):
  - 7-1/2" (VM2SKH1D18##)
  - 22-1/2" (VM2SKH3D18##)
- Ganging kits:
  - 7-1/2" (VMGKITH1)
  - •22-1/2" (VMGKITH3)
- Alcove finishing kits:
  - 7-1/2" (VMAKITH1) • 22-1/2" (VMAKITH3)
- 15" (VMGKITH2) • 30" (VMGKITH4)

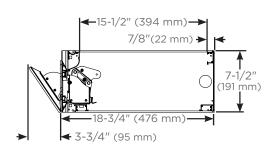
• 15" (VM1SKH2D18##)

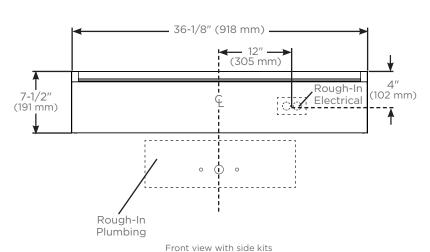
• 30" (VM1SKH4D18##)

• 15" (VM2SKH2D18##)

• 30" (VM2SKH4D18##)

- 15" (VMAKITH2)
- 30" (VMAKITH4)





Side views for plumbing and sink clearance with door front

# **Installation Notes**

#### Install this product according to the installation guide 209-1231.

- The Robern Engineered Stone Tops and porcelain sinks are recommended for this vanity.
- · Special site preparation is required. Wall bracing and Robern supplied hardware are recommended.
- · If a sink will be installed, the plumbing must be roughed into the plumbing cutout area of the vanity. Refer to the sink rough-in and the vanity rough-in for proper placement. The water supply and drain lines must be installed before installing the vanity.