robern

VM24H2D18F Cartesian... - Specification Sheet

Features

- Modular Vanity Build arrays both stacked and ganged
- Mates to both H1D18 (7.5" high) & H2D18 (15" high) Series
- Handleless ergonomic continuous drawer
- Includes 2 fully adjustable glass drawer dividers

Construction

- All aluminum and glass construction designed for disassembly and recycle, aluminum structural frame and drawer sides, glass drawer fronts, and safety backed glass drawer bottom
- Heavy duty, full extension, soft close drawers slides
- Constructed for wall hanging loads with stone tops
- Glass fronts and optional side kits are replaceable
- Includes installation hardware using secure structural bolts
- Glass side kits sold separately

Codes/Standards Applicable

• Night Light Option is ETL certified to:

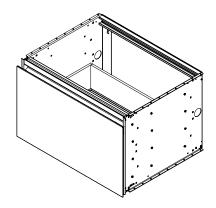
- UL 2108
- CSA Standard C22.2 No. 12
- Electric outlet accessory is ETL certified to:
 - UL 1363
 - CSA Standard C22.2 No. 21

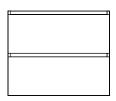
Dimensions

Height: 15" (381 mm) Width: 24-1/8" (613 mm) - with side kits installed Depth: 18-3/4" (476 mm)

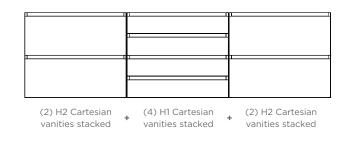
Options

- Choice of split plumbing or full width drawer
- Integrated LED night light (L) Light bar built into top frame provides drawer illumination
- Glass finish options: Mirror, patterned glass, and back painted glass gloss or matte
- \cdot Other widths available 12" (308 mm) / 30" (765 mm) / 36" (918 mm)
- 7-1/2" (191 mm) drawer height available H1
- Larger depth available 21-3/4" (552 mm) D21
- In-drawer electrical outlets





Two H2 - 15" (381 mm) Cartesian vanities stacked Total height 30" (762 mm)



Model Number Key							
Vanity	Cartesian	Width	Height	Depth	Drawer Style	Glass Finish	Light
\vee	М	24"	H2 = 15"	D18 = 18-3/4"	F = Full Drawer	10 = Mirror	N = Base
						11 = Tinted Gray Mirror	L = Night Light
						12 = Satin Bronze	
						19 = Satin White	
						20 = Black	
						21 = White	
						22 = Beach	
						23 = Ocean	
						24 = Smoke Screen	
						25 = Silver Screen	
						26 = Matte White	
						27 = Matte Gray	
						28 = Matte Black	

Electrical System

- Night light option 12VDC plug-in transformer
- Locate wall outlet as per installation instructions 209-1232
- In-drawer 3 outlet and switch box option plug-in cord Locate wall outlet as per installation instructions 209-1232 120VAC 20A outlet - GFCI protected

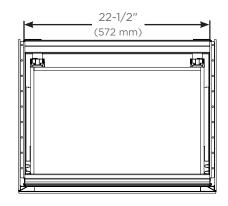
Optional Accessories

- Insert Plumbing Drawer (VADRAWER24P)
- Insert Full Drawer (VADRAWER24X)
- In drawer electrical outlets (VAELECTRIC18)
- Assorted glass bins:
 - Divided storage (GLASSBIN6.38)Medium (GLASSBIN5.25)
- Small (GLASSBIN3.25)Large (GLASSBIN8.5)
- Hair Styling Organizer (VAHAIRORG)
- Robern Engineered Stone Tops and porcelain sink available

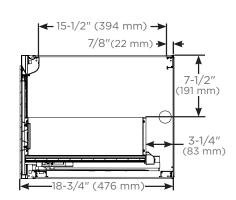
Modularity Accessories <u>Available in 4</u> heights (based on final configuration)

- Side kits (Single):
 - 7-1/2" (VM1SKH1D18##)
 - 22-1/2" (VM1SKH3D18##)
- Side kits (**Pair**):
 - 7-1/2" (VM2SKH1D18##)
 - 22-1/2" (VM2SKH3D18##)
- Ganging kits:
 - 7-1/2" (VMGKITH1)
 - •22-1/2" (VMGKITH3)
- Alcove finishing kits:
 - 7-1/2" (VMAKITH1)
 - 22-1/2" (VMAKITH3)

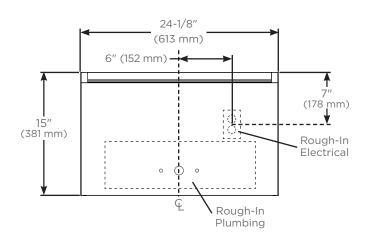
- 15" (VM1SKH2D18##) • 30" (VM1SKH4D18##)
- 15" (VM2SKH2D18##)
- 30" (VM2SKH4D18##)
- 15" (VMGKITH2)30" (VMGKITH4)
- 15" (VMAKITH2)
- 30" (VMAKITH4)



Top view for plumbing and sink clearance



Side views for plumbing and sink clearance with door front



Front view with side kits

Installation Notes

Install this product according to the installation guide 209-1232.

- The Robern Engineered Stone Tops and porcelain sinks are recommended for this vanity.
- Special site preparation is required. Wall bracing and Robern supplied hardware are recommended.
- If a sink will be installed, the plumbing must be roughed into the plumbing cutout area of the vanity. Refer to the sink rough-in and the vanity rough-in for proper placement. The water supply and drain lines must be installed before installing the vanity.

VM24H2D18F - Specification Sheet Page 2 of 2 229-1080_rA_060816